

NATIONAL ASSOCIATION OF POSTAL SUPERVISORS

National Headquarters 1727 KING STREET, SUITE 400 ALEXANDRIA, VA 22314-2753 (703) 836-9660

December 29, 2022

Board Memo 045-2022: S&DC Facility Concept Sheets

Executive Board,

Attached is the UPDATED S&DC Facilities list for wave 1 (02/25/23) & 2 (TBD).

Please share this information with your membership.

Thank you and be safe.

NAPS Headquarters

S&DC Existing Facilities



February S&DC with Phase Information

Hub Property Name	Spoke Property Name	Move Phase/Wave	Move Date
BRYAN - P&DC-MAIN OFFICE-SHF	COLLEGE STATION - MAIN OFFICE	1	2/25/2023
BRYAN - P&DC-MAIN OFFICE-SHF	НИВ	HUB	HUB
GAINESVILLE - P&DF	MICANOPY - MAIN OFFICE	1	2/25/2023
GAINESVILLE - P&DF	NEWBERRY - MAIN OFFICE	1	2/25/2023
GAINESVILLE - P&DF	GAINESVILLE - MAIN STREET STATION	2*	TBD
GAINESVILLE - P&DF	НИВ	HUB	HUB
PANAMA CITY - P&DF	LYNN HAVEN - MAIN OFFICE	1	2/25/2023
PANAMA CITY - P&DF	YOUNGSTOWN - MAIN OFFICE	1	2/25/2023
PANAMA CITY - P&DF	PANAMA CITY - DOWNTOWN STATION	2	TBD
PANAMA CITY - P&DF	PANAMA CITY - NORTHSIDE STATION	2	TBD
PANAMA CITY - P&DF	НИВ	HUB	HUB
UTICA - P&DF	FRANKFORT - MAIN OFFICE	1	2/25/2023
UTICA - P&DF	MARCY - MAIN OFFICE	1	2/25/2023
UTICA - P&DF	NEWPORT - MAIN OFFICE	1	2/25/2023
UTICA - P&DF	ORISKANY - MAIN OFFICE	1	2/25/2023
UTICA - P&DF	POLAND - MAIN OFFICE	1	2/25/2023
UTICA - P&DF	WHITESBORO - MAIN OFFICE	1	2/25/2023
UTICA - P&DF	YORKVILLE - MAIN OFFICE	1	2/25/2023
UTICA - P&DF	BARNEVELD - MAIN OFFICE	2	TBD
UTICA - P&DF	DEANSBORO - MAIN OFFICE MODULAR	2	TBD
UTICA - P&DF	HOLLAND PATENT - MAIN OFFICE	2	TBD
UTICA - P&DF	ILION - MAIN OFFICE	2	TBD
UTICA - P&DF	VERNON CENTER - MAIN OFFICE	2	TBD
UTICA - P&DF	НИВ	HUB	HUB
WOBURN - MPO & CARRIER ANNEX	NORTH READING - MAIN OFFICE	1	2/25/2023
WOBURN - MPO & CARRIER ANNEX	WAKEFIELD - MAIN OFFICE	1	2/25/2023
WOBURN - MPO & CARRIER ANNEX	НИВ	HUB	HUB



Woburn S&DC – Modeling

S&DC Q	NUMBER OF SPOKES	TOTAL NET INT SF		PARKING (EMP/CUST)		RENT DUTE DUNT	ADDITIONAL GAINING ROUTES	TOTAL FUTURE ROUTES	DELIVERY POINTS	POF	PULATION
WOBURN	2	97,	803 55,681	428 / 45		149	34	1	.83 85	,382	42,376
SPOKE NAME		OUTE DUNT	Avg. 1-Way Trave Minute		y Travel Miles	Route	Count X 1-Way Travel Miles	Delivery/ Box	Retail/PO (ev Q Ate
SPOKE NAME			Minute			Route		Box	Retail/PO (
		DUNT	Minute	is	Miles	Route	Travel Miles	Box	Retail/PO (ry, Retail, PC	D/	

Ξ Newburyport 193 Salem Newbury Haverhill Nashua Rowley Dracut Ipswich Rockp Gloucester oton Westford Manchester-by-th Littleton WOBURN /ard Marblehead Acton Woburn Stow Nahant Hudson Winthrop lborough Newton Brookline Framingham Hull Wellesley MA 3A 5 mi Natick © OpenStreetMap contributors Spoke 30Minutes Area S&DC Pair

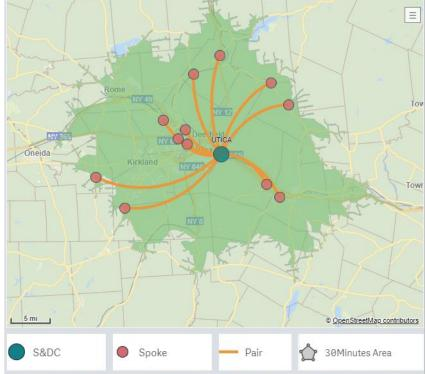


Launch Date: 2/25/2023

Utica S&DC – Modeling

S&DC Q	NUMBER OF SPOKES	TOTAL WO NET INT SF	ORKROOM SF	PARKING Q (EMP/CUST)	CURRENT ROUTE COUNT	ADDITIONAL GAINING ROUTES	FUTURE	DELIVERY POINTS	POPULATION
UTICA	12	133,100	6 88,735	282 / 55	59	50		109 59	,838 62,680

SPOKE NAME Q	ROUTE COUNT	Avg. 1-Way Travel Minutes	Avg. 1-Way Travel Miles	Route Count X 1-Way Travel Miles	Delivery/Retail/PO Q Box	BEV C DATE
Totals	50	17	12	600)	,
ILION	13	15	12	156	Delivery, Retail, PO Box	
WHITESBORO	11	11	6	66	Delivery, Retail, PO Box	
FRANKFORT	6	12	8	48	Box Box	
YORKVILLE	5	8	5	25	Delivery, Retail, PO Box	
MARCY	4	10	7	28	Box Box	
BARNEVELD	2	21	16	32	Delivery, Retail, PO Box	
HOLLAND PATENT	2	20	14	28	Box Box	
NEWPORT	2	22	14	28	Box Box	
ORISKANY	2	15	12	24	Delivery, Retail, PO Box	
DEANSBORO	1	25	17	17	, Delivery, Retail, PO Box	
POLAND	1	22	17	17	, Delivery, Retail, PO Box	
VERNON CENTER	1	26	19	19	Delivery, Retail, PO Box	

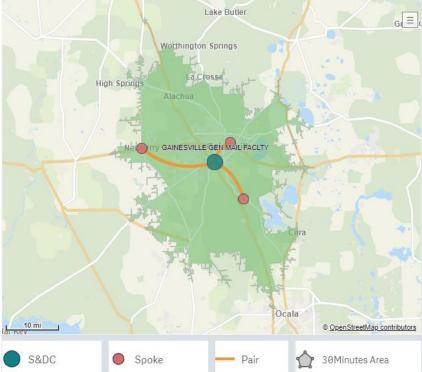




Launch Date: 2/25/2023

Gainesville S&DC – Modeling

S&DC C	٩	NUMB OF SPOKES		AL NET INT SF	WORKROO S		ARKING MP/CU	a,	CURRENT ROUTE COUNT	ADDITIO GAINING ROUTES		TOTAL FUTURE ROUTES	DELIVE POINTS		OPULAT	ION
GAINESVILLE GEN MAIL FACLTY		3	18	9,469	127,711	254 /	/ 53		61	81		142	105,74	13	123,20	3
SPOKE NAME	Q,		DUTE DUNT	Avg	. 1-Way Trave Minutes		Avg. 1-Way	Trav Mil		e Count X 1-Wa Travel Mile			ii/po q	BEV	DATE	٩
Totals		•	81		1	7			11	8	91					
MAIN STREET			66		1	5			6	3	96	Delivery, Ret Box	ail, PO			
NEWBERRY			12		2	3			17	2	04	Delivery, Ret Box	ail, PO			
MICANOPY			3		1	4			10		30	Delivery, Ret Box	ail, PO			

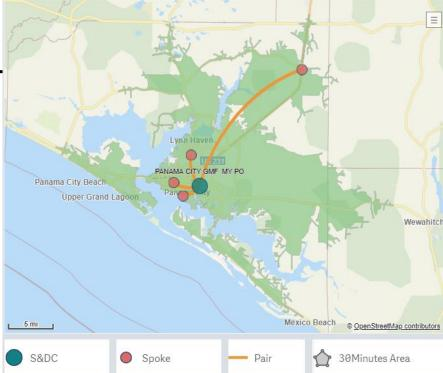




Launch Date: 2/25/2023

Panama City S&DC – Modeling

≢ S&DC Q	NUMB OF SPOKES	TOTAL N INT		M PARKING SF (EMP/CU	q c	URRENT ROUTE COUNT	ADDITIO GAINING ROUTES	FUT	DTAL URE JTES	DELIVE POINTS	POPULATIC	10
PANAMA CITY GMF MY PO	4	113,6	913 57,431	202 / 51		25	60	Ť	85	64,83	93,524	
SPOKE NAME 🔍			Avg. 1-Way Trave Minute		Trave Miles		e Count X 1-Wa Travel Mile		y/Retai	I/PO Q	BEV DATE Q	
Totals		60	1	.3		8	48	30				
NORTH SIDE		26		9		3	-	78 Delive Box	ry, Reta	ail, PO		
DOWNTOWN PANAMA CITY		15		8		3	4	45 Delive Box	ry, Reta	ail, PO		
LYNN HAVEN		11	1	.1		5	Ę	55 Delive Box	ry, Reta	ail, PO		
YOUNGSTOWN		8	2	4	2	0	16	50 Delive Box	ry, Reta	ail, PO		





Launch Date: 2/25/2023

Bryan S&DC – Modeling

S&DC Q	NUMBER OF SPOKES	TOTAL NET INT SF	WORKROOM SF	PARKING Q (EMP/CUST)	CURRENT ROUTE COUNT	ADDITIONAL GAINING ROUTES	TOTAL FUTURE ROUTES	DELIVERY POINTS	POPULATION
BRYAN	1	119,70	2 58,572	371/102	55	68	12	3 101,3	87 128,457

SPOKE NAME Q	ROUTE COUNT	Avg. 1-Way Travel Minutes	Avg. 1-Way Travel Miles	Route Count X 1-Way Travel Miles		BEV DATE	Q
Totals	68	9	7	476	5		
COLLEGE STATION	68	9	7	476	Delivery, Retail, PO Box		

S&DC

I45 Madisonville Ξ



Launch Date: 2/25/2023

Sensitive Commercial Information: Do Not Disclose/Attorney-Client Privileged/Attorney Work Product MM/DD/YYYY

7