GANIZO SUBERIUS

NATIONAL ASSOCIATION OF POSTAL SUPERVISORS

National Headquarters 1727 KING STREET, SUITE 400 ALEXANDRIA, VA 22314-2753 (703) 836-9660

May 5, 2023

Board Memo 033-2023: S&DC Implementation Update

Executive Board,

Attached is the S&DC Implementation Update as of May 4, 2023. Please take note of the following updates.

- Page 4: Owensboro and Williamsport, in orange, failed the financial rigors test, but is still being modified with all the S&DC equipment updates
- Pages 5 & 6: USPS has stated that local NAPS is being invited to attend
- Page 8: Find list of 2023 proposed S&DC facilities
- Pages 14 & 15: USPS has changed the Richmond RP&DC into a RP&DC/S&DC

If you have questions or concerns, please submit them to me for addressing during the bi-weekly meeting on S&DC deployment.

Please share this information with your membership.

Thank you and be safe.

NAPS Headquarters

Sorting & Delivery Center (S&DC)

Unions & Management Associations

CRDO

Updated as of: 05/04/2023



Overview – Sorting and Delivery Centers (S&DCs)

Key Objectives

- Support the Delivering for America Plan
- Improve customer service and offerings
- Grow revenue by expanding access to our customers
- Realign the entire network, ensuring sustainability for the USPS

Goals

- ✓ Allows for easier standardization and management of operations
- ✓ Improve building and operating conditions for employees.
- ✓ Enables customer service and local commerce opportunities
- ✓ Gain efficiencies in transportation and mail handling costs



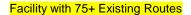
June 2023 S&DCs



Existing Facilities S&DC Activation Roadmap – Implementation List

8 S&DCs for APWU June Move Date

Facility Name	Market	eFMS Parking	Projected Parking Needs	Total Spoke Units	Spoke Delivery ZIPS	Total Delivery ZIPS	S&DC Existing RTEs	Spoke RTEs	Total RTEs	Total Deliveries	Total Population	S&DC DDU PKG ADV	S&DC Network PKG ADV	S&DC Total PKG ADV	Owned / Leased Facility	Facility Review	Finalized Spokes Approved	Go-Live (Plan)
OWENSBORO - DDC	NA	210	162	0	0	2	69	0	69	40,620	86,137	3,805	2,288	6,093	Owned	1/12/23	2/13/23	6/3/23
WILLIAMSPORT - P&DF	NA	238	139	0	0	5	59	0	59	31,158	64,321	3,442	1,885	5,327	Owned	1/11/23	2/13/23	6/3/23
KOKOMO - P&DF	Indianapolis IN	206	181	5	6	10	63	14	77	46,835	90,285	3,233	2,586	5,819	Owned	1/6/23	1/17/23	6/3/23
PASCO - P&DF	NA	300	341	1	3	8	<mark>96</mark>	49	145	107,733	261,100	13,193	7,160	20,353	Owned	11/9/22	11/22/22	6/3/23
ANNAPOLIS - CAX	Linthicum MD	280	289	3	3	7	70	53	123	60,931	134,618	4,528	5,732	10,260	Owned	1/10/23	1/17/23	6/3/23
BARTLETT/HANOVER PK - CARRIER ANNEX	Carol Stream IL	281	256	2	2	5	77	32	109	60,886	172,480	2,629	3,797	6,426	Owned	1/5/23	1/17/23	6/3/23
GOLDEN - MAIN OFFICE	Denver CO	256	195	2	2	4	53	30	83	46,753	104,613	2,975	4,422	7,397	Owned	1/3/23	2/23/23	6/3/23
TOPEKA - Northpark	NA	187	251	5	10	17	35	72	107	64,988	139,188	4,001	3,636	7,637	Owned	1/4/23	2/23/23	6/3/23
Total		1,958	1,814	18	26	58	522	250	772	459,904	1,052,742	37,805	31,506	69,312				



Pending Financial Rigor Test

Georgia/Virgina site with activation 9/24 or later

Identified during site visit for further review

Expiring Lease

EAS Kickoff Meetings

District	Facility Type	Facility Name	Market	Meeting Date
кѕ-мо	Existing Facility	TOPEKA - Northpark	NA	Thursday, March 23, 2023
CO-WY	Existing Facility	GOLDEN - MAIN OFFICE	Denver CO	Thursday, March 30, 2023
INDIANA	Existing Facility	KOKOMO - P&DF	Indianapolis IN	Tuesday, April 11, 2023
WASHINGTON	Existing Facility	PASCO - P&DF	NA	Thursday, April 13, 2023
MARYLAND	Existing Facility	ANNAPOLIS - CAX	Linthicum MD	Tuesday, April 18, 2023
ILLINOIS 1	Existing Facility	BARTLETT/HANOVER PK - CARRIER ANNEX	Carol Stream IL	Thursday, April 20, 2023
KY-WV	Transfer Hub	OWENSBORO - DDC	NA	Wednesday, May 10, 2023
PENNSYLVANIA 1	Transfer Hub	WILLIAMSPORT - P&DF	NA	Thursday, May 18, 2023











On-Site Kickoff Meetings







June & September 2023 S&DCs – Equipment Workstream


- 110 Delivery/Catalog Orders issued to 18 Suppliers for 06/03/23 and 09/06/23 go-live dates
 - 83% of June Carrier Case requirement shipped as of 04/20/23, Production/ship rate of 400 carrier cases per week, balance on schedule for delivery by 05/05/23
 - ☐ First Article Test of alternate manufacture due mid May 2023
 - Orders shipping to sites; 99% of orders confirmed for on-time delivery of 5/1
 - ☐ 1 order for 8 LMP signs currently arriving after 5/1/23 but by 5/12/23
 - 8 MDD TR Scanner Towers arriving 5/24/23 for 3 sites, 5 sites already delivered
- Interactive site receiving dashboard released and being populated/User training underway
- Long-lead items for the 45 S&DCs for 2024 to be ordered well within supplier lead times




FY23 S&DC Schedules


		S&DC	Excilision Cabadula					Operational Desig	n Schadula								
		DECISIONS			Facilities S	chedule			Operational Desig	ii Scileuule							
Hub Property Name	District	S&DC Hub Launch Date	Facilities Director	30% Design	100% Design	Facilities Construction Start Work (Planned)	Interior Work	Work	OIE Responsible	Updated Current State OSL	30% Design OSL	70% Design OSL	70% Design OSL Review (w/ F2, F4 & Equipment Workstreams)	90% Design OSL	Power Drop OSL (Electrical)	Data Drop OSL (Internet)	SDUS Installation (Completion Date)
ATHENS - MAIN OFFICE	GEORGIA	11/19/2022	Don Mackey	8/1/2022	12/15/2022	8/15/2022	4/28/2023	8/15/2023	Mike Walsh	Completed	Completed	Completed	Completed	Completed	Completed	Completed	Completed
BRYAN - P&DC-MAIN OFFICE-SHF	TEXAS 2	2/25/2023	Kevin Gaughan	9/1/2022	10/12/2022	11/18/2022	2/25/2023	11/10/2023	Alex Barrera- Garcia	Completed	Completed	Completed	Completed	Completed	Completed	Completed	Completed
GAINESVILLE - P&DF	FLORIDA 1	2/25/2023	Kevin Gaughan	12/16/2022	1/6/2023	1/24/2023	6/5/2023	11/10/2023	Sarah Grover	Completed	Completed	Completed	Completed	Completed	Completed	Completed	Completed
PANAMA CITY - P&DF	FLORIDA 1	2/25/2023	Kevin Gaughan	12/16/2022	1/6/2023	1/24/2023	6/5/2023	11/10/2023	Sarah Grover	Completed	Completed	Completed	Completed	Completed	Completed	Completed	Completed
UTICA - P&DF	NEW YORK 3	2/25/2023	Terry Schram	2/10/2023	4/17/2023	2/14/2023	5/17/2023	10/12/2023	John Leahy	Completed	Completed	Completed	Completed	Completed	Completed	Completed	Completed
WOBURN - MPO & CARRIER ANNEX	MA-RI	2/25/2023	Terry Schram	1/13/2023	4/11/2023	2/14/2023	5/26/2023	10/6/2023	Andrew McCann	Completed	Completed	Completed	Completed	Completed	Completed	Completed	Completed
ANNAPOLIS - CAX	MARYLAND	6/3/2023	Terry Schram	4/7/2023	5/1/2023	4/28/2023	9/6/2023	11/15/2023	Omair Syed	Completed	3/7/2023	3/29/2023	4/3/2023	4/7/2023	4/17/2023	4/17/2023	Completed
BARTLETT/HANOVER PK - CARRIER ANNEX	ILLINOIS 1	6/3/2023	Kevin Gaughan	3/10/2023	3/31/2023	5/12/2023	8/10/2023	11/8/2023	Hannah Petersime	Completed	3/7/2023	3/29/2023	4/3/2023	4/7/2023	4/17/2023	4/17/2023	Completed
GOLDEN - MAIN OFFICE	CO-WY	6/3/2023	Kevin Gaughan	2/27/2023	3/13/2023	4/5/2023	7/23/2023	10/21/2023	Matt Knudsen	Completed	3/7/2023	3/29/2023	4/3/2023	4/7/2023		4/17/2023	Completed
KOKOMO - P&DF	INDIANA	6/3/2023	Kevin Gaughan	2/27/2023	3/20/2023	5/1/2023	7/30/2023	10/28/2023	Zachary Janson	Completed	3/7/2023	3/29/2023	4/3/2023	4/7/2023	4/17/2023		Completed
OWENSBORO - DDC	KY-WV	6/3/2023	Terry Schram	3/31/2023	4/30/2023	3/31/2023	6/1/2023	11/30/2023	Robert Lesniak	Completed	3/7/2023	3/29/2023	4/3/2023	4/7/2023	4/17/2023	4/17/2023	Completed
PASCO - P&DF	WASHINGTON	6/3/2023	Kevin Gaughan	1/27/2023	2/20/2023	4/3/2023	7/2/2023	9/30/2023	Josh Celestino	Completed	3/7/2023	3/29/2023	4/3/2023	4/7/2023	4/17/2023	4/17/2023	5/22/2023
TOPEKA - Northpark	KS-MO	6/3/2023	Kevin Gaughan	3/10/2023	3/31/2023	5/12/2023	8/10/2023	11/8/2023	Joe Graham	Completed	3/7/2023	3/29/2023	4/3/2023	4/7/2023	4/17/2023	4/17/2023	Completed
WILLIAMSPORT - P&DF	PENNSYLVANI A 1	6/3/2023	Terry Schram	4/7/2023	5/1/2023	4/14/2023	9/6/2023	11/15/2023	Alex Phelps	Completed	3/7/2023	3/29/2023	4/3/2023	4/7/2023	4/17/2023	4/17/2023	Completed
SOUTH ATLANTA (ATLANTA - NDC)	GEORGIA	9/9/2023	Jerry Goddard	5/1/2023	5/31/2023	5/1/2023	8/15/2023	8/15/2023	Alex Barrera- Garcia	4/19/2023	4/21/2023	4/20/2023	4/26/2023	4/27/2023			7/15/2023
ATLANTA - NORTH ATLANTA BRANCH	GEORGIA	9/9/2023	Terry Schram	4/4/2023	4/21/2023	4/14/2023	9/8/2023	12/1/2023	Mike Berrios	4/14/2023	4/20/2023	4/27/2023	5/4/2023	5/11/2023	5/19/2023	5/19/2023	8/5/2023
BRIDGEPORT - MAIN OFFICE	CONNECTICU T	9/9/2023	Terry Schram	5/11/2023	6/15/2023	5/8/2023	9/8/2023	11/20/2023	Maxine Laroche	4/14/2023	4/20/2023	4/27/2023	5/4/2023		5/19/2023		8/5/2023
CHULA VISTA - MAIN OFFICE	CALIFORNIA 6	9/9/2023	Kevin Gaughan	4/21/2023	5/12/2023	6/9/2023	9/8/2023	12/6/2023	Enzo Sacchetti	4/14/2023	4/20/2023	4/27/2023	5/4/2023	5/11/2023	5/19/2023	5/19/2023	7/15/2023
COLUMBIA - MAIN OFFICE and VMF	SOUTH CAROLINA	9/9/2023	Terry Schram	5/1/2023	6/1/2023	4/14/2023	9/8/2023	12/1/2023	Bryce Segura	4/14/2023	4/20/2023	4/27/2023	5/4/2023		5/19/2023		
HUNTINGTON STATION - MAIN OFFICE	NEW YORK 2	9/9/2023	Terry Schram	4/21/2023	5/21/2023	5/8/2023	9/8/2023	12/12/2023	Jordi Escorcia	4/14/2023	4/20/2023	4/27/2023	5/4/2023		5/19/2023		7/15/2023
IRVINE - MAIN OFFICE	CALIFORNIA 4	9/9/2023	Kevin Gaughan	5/5/2023	5/26/2023	6/16/2023	9/8/2023	12/13/2023	Tyler Achey	4/14/2023	4/20/2023	4/27/2023	5/4/2023	5/11/2023			
JACKSON - DDC	MICHIGAN 1	9/9/2023	Kevin Gaughan		5/19/2023	6/30/2023	9/8/2023	12/13/2023	Bennita Hines	4/14/2023	4/20/2023	4/27/2023	5/4/2023	5/11/2023			
MID HUDSON - P&DC	NEW YORK 3	9/9/2023	Terry Schram	9/1/2022	3/1/2023	5/1/2023	9/8/2023	12/12/2023	Gil Shoer	4/14/2023	4/20/2023	4/27/2023	5/2/2023	5/4/2023	5/9/2023	5/9/2023	8/31/2022
MORGANTOWN - MAIN OFFICE	KY-WV	9/9/2023	Terry Schram	4/15/2023	5/15/2023	5/15/2023	9/8/2023	12/1/2023	John Levchak	4/14/2023	4/20/2023 4/20/2023	4/27/2023 4/27/2023	5/4/2023 5/4/2023	· · ·	5/19/2023 5/19/2023	· · ·	
PALO ALTO - MAIN OFFICE ROCKFORD - P&DF	CALIFORNIA 1 ILLINOIS 1	9/9/2023 9/9/2023	Kevin Gaughan		5/12/2023 5/19/2023	6/9/2023 6/16/2023	9/8/2023 9/8/2023	12/6/2023	Matt Knudsen Hannah Petersime	4/14/2023 4/14/2023	4/20/2023	4/27/2023	5/4/2023		5/19/2023		7/22/2023
			Kevin Gaughan							4/14/2023	4/20/2023	4/27/2023	5/4/2023	5/11/2023		• •	7/22/2023
STOCKTON - WEST LANE STATION DDC	CALIFORNIA 2	9/9/2023	Kevin Gaughan		5/12/2023	6/9/2023	9/8/2023	12/6/2023	Subham Thapa					· · ·			
TERRE HAUTE - P&DF	INDIANA	9/9/2023	Kevin Gaughan		5/19/2023	6/16/2023	9/8/2023	12/13/2023	Zac Janson	4/14/2023	4/20/2023	4/27/2023	5/4/2023	5/11/2023			7/22/2023
TULSA - DOWNTOWN STATION	AR-OK	9/9/2023	Kevin Gaughan	5/12/2023	6/2/2023	6/23/2023	9/8/2023	11/24/2023	Moses Mathai	4/14/2023	4/20/2023	4/27/2023	5/4/2023	5/11/2023			5/27/2023
WACO - MAIN OFFICE/P&DF	TEXAS 1	9/9/2023	Kevin Gaughan	4/26/2023	6/16/2023	5/29/2023	9/8/2023	11/24/2023	Zain Sherali	4/14/2023	4/20/2023	4/27/2023	5/4/2023	5/11/2023	5/19/2023	5/19/2023	7/29/2023

Annapolis - Work in Progress












Annapolis - Work in Progress









Hanover Park - Work in Progress









Topeka - Work in Progress









Kokomo - Work in Progress



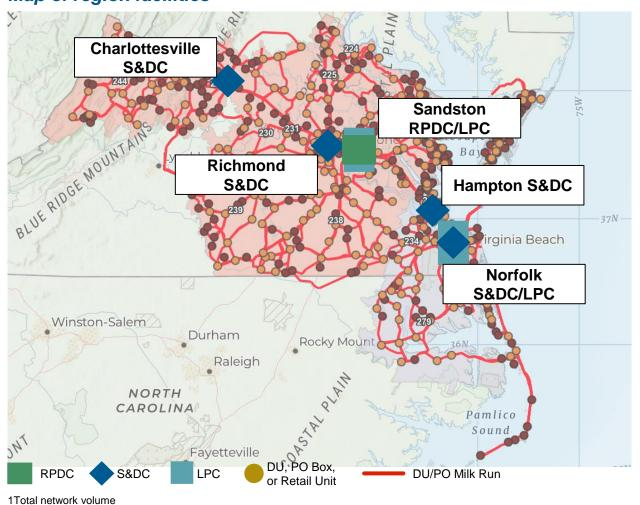


Richmond VA RPDC/S&DC Project



Richmond

Map of region facilities



Transportation

- 5 RPDC Vehicle Arrival Profile
- Route planning, hiring drivers and trucks, renegotiating contracts
- Facilities have adequate parking

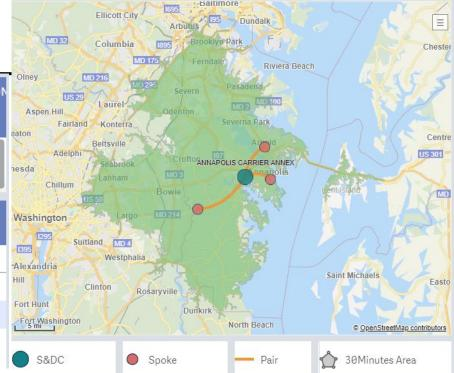
Sandston region summary

# LPCS	2
# S&DCs	4
# Destinating Sort Locations	500 25 pulled in DUs 229 DUs 246 POs
3 Digit ZIP Codes	224, 225, 229, 230, 231, 232, 233, 234, 235, 236, 237, 238, 239, 244, 279

Annapolis S&DC – Modeling

				COUNT	ROUTES	ROUTES		
ANNAPOLIS CARRIER ANNEX	3 48,876	39,600 2	280 / 0	70	53	123	60,931	62,279

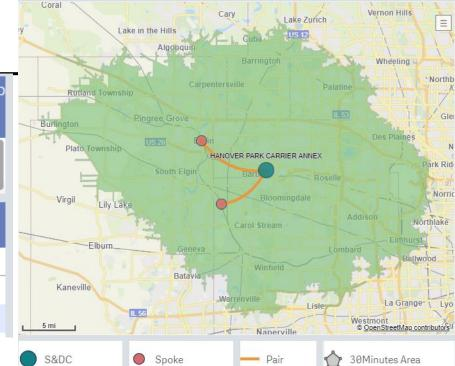
SPOKE NAME Q	ROUTE COUNT	Avg. 1-Way Travel Minutes	Avg. 1-Way Travel Miles	Route Count X 1-Way Travel Miles	Delivery/Retail/PO Q Box	BEV DATE Q
Totals	53	13	6	318		
EASTPORT	31	12	5	155	Delivery, Retail, PO Box	
ARNOLD	15	11	6	90	Delivery, Retail, PO Box	
DAVIDSONVILLE	7	15	9	63	Delivery, Retail, PO Box	






Barlett/Hanover S&DC – Modeling

S&DC Q	NUMB OF SPOKES		AL NET INT SF	WORKROOM S		a, l	CURRENT ROUTE COUNT	ADDITIO GAINING ROUTES	TOTAL FUTURE ROUTES	DELIVE POINTS	POPULATIO
HANOVER PARK CARRIER ANNEX	2	4	8,520	34,080	281/0		77	32	109	60,880	52,766
SPOKE NAME Q		OUTE DUNT	Avg.	1-Way Travel Minutes		Trave Miles		Count X 1-Way Travel Miles		I/PO Q	BEV DATE Q
Totals	•	32		15			8	25	5		
ELGIN		30		14			7	21	Delivery, Reta Box	ail, PO	
WAYNE CARRIER ANNEX		2		16			9	1	8 Delivery, PO	Вох	

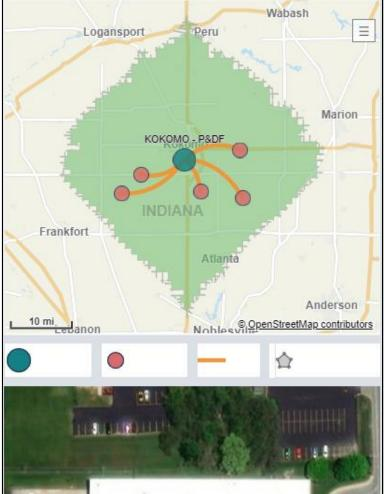




Kokomo S&DC – Modeling

S&DC	Q	NUMBER OF SPOKES	TOTAL NET INT SF		PARKING Q (EMP/CUST)	CURRENT ROUTE COUNT	ADDITIONAL GAINING ROUTES	TOTAL FUTURE ROUTES	DELIVERY POINTS	POPULATION
KOKOMO - P&DF		5	69,165	46,324	206 / 33	63	14	77	46,835	17,946

SPOKE NAME Q	ROUTE COUNT	Avg. 1-Way Travel Minutes	Avg. 1-Way Travel Miles	Route Count X 1-Way Travel Miles		BEV DATE	Q
Totals	14	17	12	168			
GREENTOWN - MAIN OFFICE	7	15	10	70	Delivery, Retail, PO Box		
RUSSIAVILLE - MAIN OFFICE	3	14	10	30	Delivery, Retail, PO Box		
SHARPSVILLE - MAIN OFFICE	2	13	8	16	Delivery, Retail, PO Box		
FOREST - MAIN OFFICE	1	22	15	15	Delivery, Retail, PO Box		
WINDFALL - MAIN OFFICE	1	23	16	16	Delivery, Retail, PO Box		





Launch Date: 6/3/2023

Sensitive Commercial Information: Do Not Disclose/Attorney-Client Privileged/Attorney Work Product

Pasco S&DC - Modeling

S&DC Q	NUMBER OF SPOKES	TOTAL NET INT SF	WORKROOM SF	PARKING Q (EMP/CUST)	CURRENT ROUTE COUNT	ADDITIONAL GAINING ROUTES	TOTAL FUTURE ROUTES	DELIVERY P POINTS	OPULATION
PASCO - P&DF		1 100,2	52 49,320	300 / 40	96	49	145	107,733	72,513

SPOKE NAME Q	ROUTE COUNT	Avg. 1-Way Travel Minutes	Avg. 1-Way Travel Miles	Route Count X 1-Way Travel Miles	Delivery/Retail/PO Q Box	BEV DATE (Q.
Totals	49	18	15	735			
RICHLAND - WEST RICHLAND BRANCH.	49	18	15	735	Delivery, Retail, PO Box		



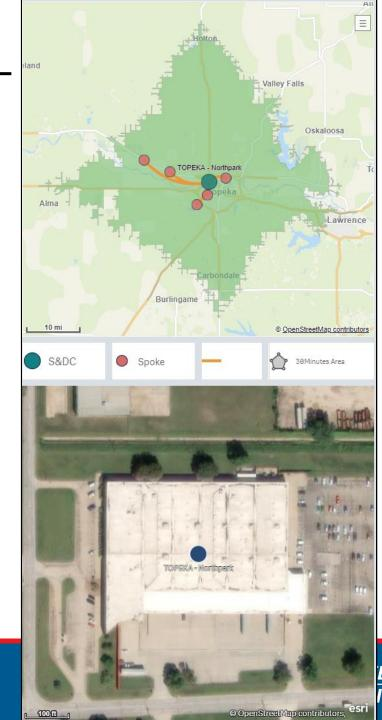




Topeka S&DC – Modeling

S&DC C	NUMBER OF SPOKES		WORKROOM SF	PARKING Q (EMP/CUST)	CURRENT ROUTE COUNT	ADDITIONAL GAINING ROUTES	TOTAL FUTURE ROUTES	DELIVERY POINTS	POPULATION
TOPEKA - Northpark	5	116,996	66,592	187 / 49	35	72	107	64,988	99,892

SPOKE NAME Q	ROUTE COUNT	Avg. 1-Way Travel Minutes	Avg. 1-Way Travel Miles	Route Count X 1-Way Travel Miles	Delivery/Retail/PO Q Box	BEV DATE	Q
Totals	72	12	8	576			
TOPEKA - SHERWOOD CARRIER ANNX	31	11	8	248	Delivery, Retail		
TOPEKA - GAGE CENTER ST	21	8	4	84	Delivery, Retail, PO Box		
TOPEKA - NORTH TOPEKA STATION	17	7	5	85	Delivery, Retail, PO Box		
SILVER LAKE - MAIN OFFICE	2	12	10	20	Delivery, Retail, PO Box		
ROSSVILLE - MAIN OFFICE	1	20	15	15	Delivery, Retail, PO Box		



Golden S&DC – Modeling

# S&DC Q	NUMBER OF SPOKES	TOTAL NET INT SF		PARKING Q (EMP/CUST)	CURRENT ROUTE COUNT	ADDITIONAL GAINING ROUTES	TOTAL FUTURE ROUTES	DELIVERY POINTS	POPULATION	
GOLDEN - MAIN OFFICE	2	66,065	11,983	256 / 64	53	30	83	46,753	41,404	

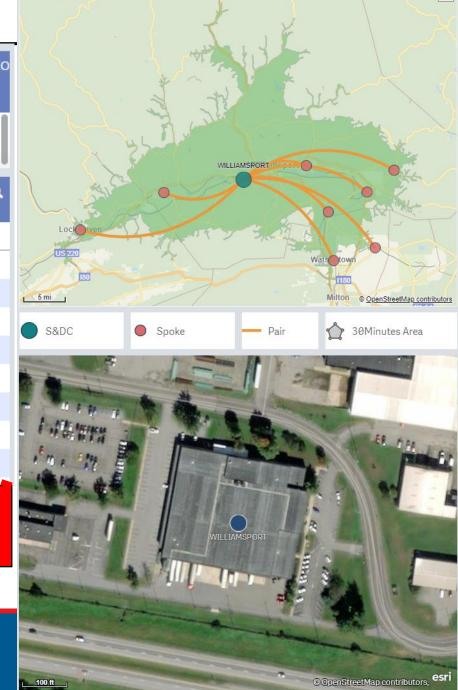
SPOKE NAME Q	ROUTE COUNT	Avg. 1-Way Travel Minutes	Avg. 1-Way Travel Miles	Route Count X 1-Way Travel Miles	
Totals	30	14	10	300	
EVERGREEN - CARRIER ANNEX	20	16	13	260	Delivery
MORRISON - MAIN OFFICE	10	13	7	70	Delivery, Retail, PO Box



Williamsport S&DC - Modeling

# S&DC Q	NUMB OF SPOKES	1	L NET	WORKROON S 39,462	F (EMP/CU		1	RRENT ROUTE COUNT	ADDITIO GAINING ROUTES	TOTA FUTUR ROUTE	RE POIN	POPULATIO
SPOKE NAME Q	RO	OUTE DUNT		1-Way Travel Minutes	Avg. 1-Wa	y Tra			Count X 1-Way	Delivery/Re		EV DATE Q
Totals	•	72		23			18		1,29	6		
LOCK HAVEN	-	20		27			24		48	Delivery, F	Retail, PO	
JERSEY SHORE		13		15			12		15	6 Delivery, F Box	Retail, PO	
MONTOURSVILLE		11		12			8		8	8 Delivery, F Box	Retail, PO	
MUNCY		11		23			19		20	9 Delivery, F Box	Retail, PO	
HUGHESVILLE		6		25			21	-	12	6 Delivery, F Box	Retail, PO	
WATSONTOWN		5		29			20			Pox		
MONTGOMERY		4		20			14		5	6 Box		
TURBOTVILLE		2		30			28		5	6 Delivery, F Box	Retail, PO	

No Spoke Sites Passed the Financial Rigor Test



Launch Date: 6/3/2023

Sensitive Commercial Information: Do Not Disclose/Attorney-Client Privileged/Attorney Work Product MM/DD/YYYY

22

Owensboro S&DC - Modeling

S&DC Q	NUMB OF SPOKES	TOTAL NET INT SF				JRRENT ROUTE COUNT	ADDITIO GAINING ROUTES	TOTAL FUTURE ROUTES	DELIVE POINTS	
OWENSBORO	5	43,405	27,550 2	10/67		69	20	89	50,60	2 23,264
SPOKE NAME Q		OUTE Av	g. 1-Way Travel Minutes	Avg. 1-Way l	ravel Miles	Route	Count X 1-Way Travel Miles		/P0 Q	BEV DATE Q
Totals		20	22		18		366)		
CALHOUN		6	24		20		126	Delivery, Reta Box	il, PO	
UTICA		5	16		13		65	Delivery, Reta Box	il, PO	
PHILPOT		4	16		14		56	Delivery, Reta Box	il, PO	
WHITESVILLE		3	26		21		63	Delivery, Reta	il, PO	
LIVERMORE		2	27		22		44	Delivery, Pota Box	il, PO	

No Spoke Sites Passed the Financial Rigor Test



Launch Date: 6/3/2023

Sensitive Commercial Information: Do Not Disclose/Attorney-Client Privileged/Attorney Work Product MM/DD/YYYY

September 2023 S&DCs



Existing Facilities S&DC Activation Roadmap – Implementation List

Facility Name	Market	eFMS Parking	Projected Parking Needs	Total Spoke Units	Spoke Delivery ZIPS	Total Delivery ZIPS	S&DC Existing RTEs	Spoke RTEs	Total RTEs	Total Deliveries	Total Population	Owned / Leased Facility	Facility Review	Finalized Spokes Approved	Go-Live (Plan)
ATLANTA - NDC*	DULUTH GA	814	475	8	12	12	0	202	202	171,072	366,500	Owned	12/13/22	3/14/23	9/9/23
ATLANTA - NORTH ATLANTA BRANCH	ATLANTA GA	172	202	2	3	5	46	40	86	71,072	138,580	Owned	2/8/23	3/14/23	9/9/23
BRIDGEPORT - MAIN OFFICE	WALLINGFORD CT	209	256	2	3	7	43	66	109	56,131	136,886	Owned	2/8/23	3/14/23	9/9/23
CHULA VISTA - MAIN OFFICE	SAN DIEGO CA	282	247	1	1	3	92	13	105	67,130	189,149	Owned	2/17/23	3/14/23	9/9/23
COLUMBIA - MAIN OFFICE and VMF	NA	368	197	0	0	4	84	0	84	57,558	103,269	Leased	2/7/23	3/14/23	9/9/23
HUNTINGTON STATION - MAIN OFFICE	MELVILLE NY	246	195	2	2	4	70	13	83	37,054	100,892	Owned	2/7/23	3/14/23	9/9/23
IRVINE - MAIN OFFICE	SANTA ANA CA	300	172	1	1	5	72	1	73	61,082	123,974	Owned	2/16/23	4/6/23	9/9/23
JACKSON - DDC	NA	310	242	1	1	10	101	2	103	59,577	130,244	Owned	3/1/23	4/6/23	9/9/23
MID HUDSON - P&DC	NA	371	270	13	8	13	0	115	115	72,219	175,591	Owned	7/12/22	4/6/23	9/9/23
MORGANTOWN - MAIN OFFICE	NA	198	165	0	0	5	70	0	70	50,449	98,741	Owned	2/8/23	3/21/23	9/9/23
PALO ALTO - MAIN OFFICE	SAN FRANCISCO CA	289	275	1	1	6	100	17	117	55,092	137,214	Owned	2/14/23	3/21/23	9/9/23
ROCKFORD - P&DF	NA	577	277	0	0	7	118	0	118	60,957	124,773	Owned	3/3/23	3/21/23	9/9/23
STOCKTON - WEST LANE STATION DDC	NA	220	432	0	0	5	84	0	184	53,496	130,961	Leased	2/15/23	3/21/23	9/9/23
TERRE HAUTE - P&DF	NA	220	186	1	3	6	44	35	79	49,702	100,684	Owned	3/2/23	3/21/23	9/9/23
TULSA - DOWNTOWN STATION	NA	280	202	2	3	8	31	55	86	46,629	72,970	Owned	2/24/23	3/21/23	9/9/23
WACO - MAIN OFFICE/P&DF	NA	299	233	4	4	7	44	55	99	65,010	136,749	Owned	2/23/23	4/6/23	9/9/23
Total		5,155	4,026	38	42	107	999	614	1,713	1,034,230	2,267,177				

Financial Rigor Test completed; data updated

Financial Rigor Test (FRT)
completed; no spokes passed
FRT

Pending Financial Rigor Test

Georgia/Virgina site with activation 9/24 or later

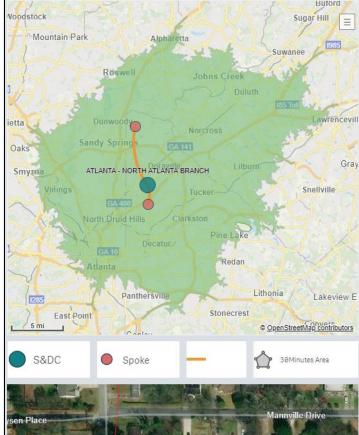
Identified during site visit for further review

Expiring Lease


North Atlanta S&DC – Modeling

S&DC Q	NUMBER OF SPOKES	TOTAL NET INT SF	WORKROOM SF	PARKING Q (EMP/CUST)	CURRENT ROUTE COUNT	ADDITIONAL GAINING ROUTES	TOTAL FUTURE ROUTES	DELIVERY POINTS	POPULATION
ATLANTA - NORTH ATLANTA BRANCH	2	34,136	25,358	172/10	46	40	86	71,072	138,580

SPOKE NAME	Q,	ROUTE COUNT	Avg. 1-Way Travel Minutes	Avg. 1-Way Travel Miles	Route Count X 1-Way Travel Miles		BEV DATE	Q
Totals		40	33	17	680			
ATLANTA - DUNWOODY BRANCH		25	33	18	450	Delivery, Retail, PO Box		
ATLANTA - BRIARCLIFF BRANCH		15	34	16	240	Delivery, Retail, PO Box		







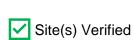
Launch Date: 9/9/2023

@ OpenStreetMap contributors,

Bridgeport S&DC – Modeling

S&DC Q	NUMBER OF SPOKES	TOTAL NET INT SF	WORKROOM SF	PARKING Q (EMP/CUST)	CURRENT ROUTE COUNT	ADDITIONAL GAINING ROUTES	TOTAL FUTURE ROUTES	DELIVERY POINTS	POPULATION
BRIDGEPORT - MAIN OFFICE	2	83,183	34,414	209 / 25	43	66	109	56,131	136,886

SPOKE NAME Q	ROUTE COUNT	Avg. 1-Way Travel Minutes	Avg. 1-Way Travel Miles	Route Count X 1-Way Travel Miles	Delivery/Retail/PO Q Box	BEV DATE
Totals	66	14	4	264		
FAIRFIELD - CARRIER ANNEX	61	9	3	183	Delivery, Retail, PO Box	
SOUTHPORT - MAIN OFFICE	5	20	6	30	Delivery, Retail, PO Box	



Launch Date: 9/9/2023



Middlebury

Oxford

Southbury

Monroe

Chesh ≡

Wallingfo

Prospect

Bethany

Ansonia Woodbridge

New Haven

Naugatuck

Bridgewater

Newtown

Brookfield

Bethel

Redding

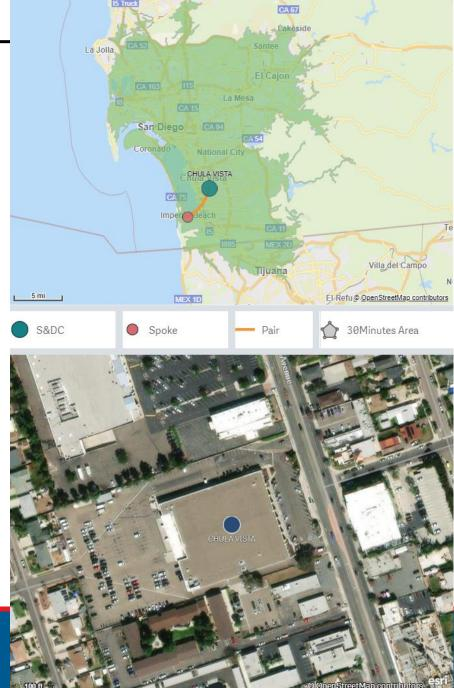
airfield

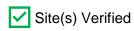
)anbury

Chula Vista S&DC - Modeling

S&DC C	NUMBER OF SPOKES		WORKROOM SF	PARKING Q (EMP/CUST)	CURRENT ROUTE COUNT	ADDITIONAL GAINING ROUTES	TOTAL FUTURE ROUTES	DELIVERY POINTS	POPULATION
CHULA VISTA - MAIN OFFICE	1	56,500	32,806	282 / 46	92	13	105	67,130	189,149

SPOKE NAME Q	ROUTE COUNT	Avg. 1-Way Travel Minutes	Avg. 1-Way Travel Miles	Route Count X 1-Way Travel Miles	Delivery/Retail/PO Q Box	BEV DATE Q
Totals	13	16	5	65		
IMPERIAL BEACH - MAIN OFFICE	13	16	5	65	Delivery, Retail, PO Box	






Launch Date: 9/9/2023

Columbia S&DC - Modeling

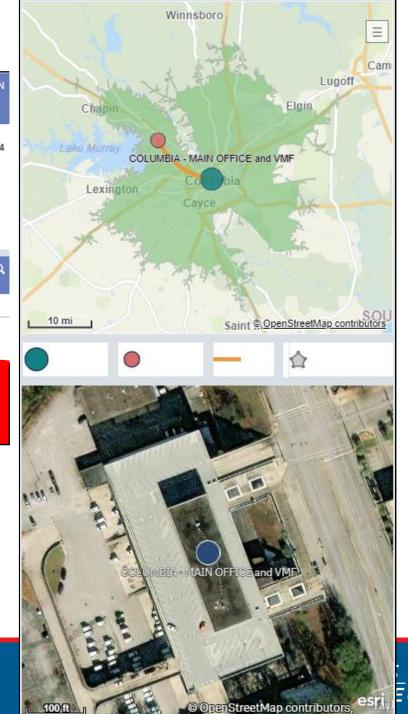
S&DC	Q	NUMBER OF SPOKES	TOTAL NET INT SF	WORKROOM SF	PARKING Q (EMP/CUST)	CURRENT ROUTE COUNT	ADDITIONAL GAINING ROUTES	TOTAL FUTURE ROUTES	DELIVERY POINTS	POPULATION
COLUMBIA OFFICE and		1	154,370	33,445	368/80	84	23	107	73,180	42,194

SPOKE NAME Q	ROUTE COUNT	Avg. 1-Way Travel Minutes	Avg. 1-Way Travel Miles	Route Count X 1-Way Travel Miles		BEV DATE	Q
Totals	23	18	12	276			
IRMO - MAIN OFFICE	23	18	12	276	Delivery, Retail, PO Box		

No Spoke Sites Passed the Financial Rigor Test



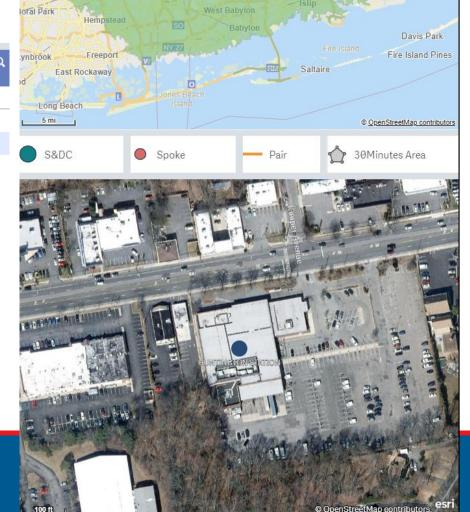




Huntington Station S&DC – Modeling

S&DC Q	NUMBER OF SPOKES	TOTAL NET INT SF		PARKING Q (EMP/CUST)	CURRENT ROUTE COUNT	ADDITIONAL GAINING ROUTES	TOTAL FUTURE ROUTES	DELIVERY POINTS	POPULATION
HUNTINGTON STATION - MAIN OFFICE	2	39,520	25,670	246/0	70	13	83	37,054	100,892


SPOKE NAME Q	ROUTE COUNT	Avg. 1-Way Travel Minutes	Avg. 1-Way Travel Miles	Route Count X 1-Way Travel Miles		BEV DATE Q
Totals	13	8	4	52		
GREENLAWN - MAIN OFFICE	8	7	3	24	Delivery, Retail, PO Box	
CENTERPORT - MAIN OFFICE	5	10	4	20	Delivery, Retail, PO Box	



HUNTINGTON STATION

Port Jefferson

CR 83



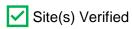
Launch Date: 9/9/2023

Irvine S&DC – Modeling

S&DC Q	NUMBER OF SPOKES	TOTAL NET INT SF	WORKROOM SF	PARKING Q (EMP/CUST)	CURRENT ROUTE COUNT	ADDITIONAL GAINING ROUTES	TOTAL FUTURE ROUTES	DELIVERY POINTS	POPULATION
IRVINE - MAIN OFFICE	1	48,855	25,383	300 / 87	72	1	73	61,082	126,007

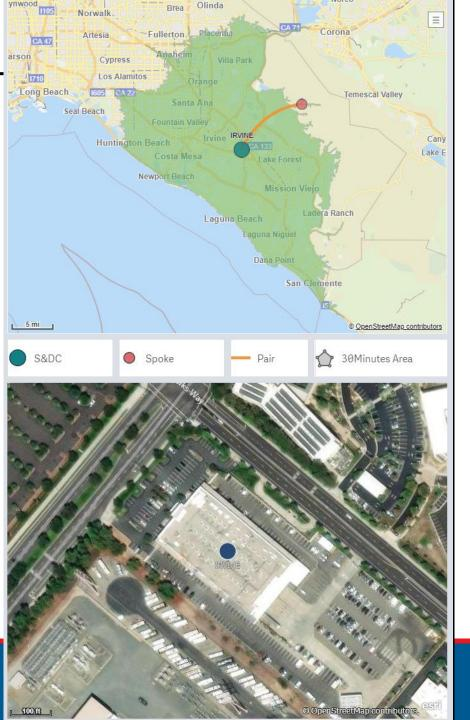
SPOKE NAME Q	ROUTE COUNT	Avg. 1-Way Travel Minutes	Avg. 1-Way Travel Miles	Route Count X 1-Way Travel Miles	Delivery/Retail/PO Q Box	BEV DATE	Q
Totals	1	25	17	17			
SILVERADO - MAIN OFFICE	1	25	17	17	Delivery, Retail, PO Box		

Silverado - Wave 2 office - Projected Feb 2024 move



Launch Date: 9/9/2023

Sensitive Commercial Information: Do Not Disclose/Attorney-Client Privileged/Attorney Work Product MM/DD/YYYY

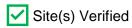


Jackson DDC S&DC - Modeling

S&[oc Q	NUMBER OF SPOKES	TOTAL NET INT SF		PARKING Q (EMP/CUST)	CURRENT ROUTE COUNT	ADDITIONAL GAINING ROUTES	TOTAL FUTURE ROUTES	DELIVERY POINTS	POPULATION
JAC	KSON-	1	50,115	16,408	310/5	101	2	103	59,577	132,615

SPOKE NAME Q	ROUTE COUNT	Avg. 1-Way Travel Minutes	Avg. 1-Way Travel Miles	Route Count X 1-Way Travel Miles		BEV DATE Q
Totals	2	12	10	20		
PLEASANT LAKE - MAIN OFFICE	2	12	10	20	Delivery, Retail, PO Box	

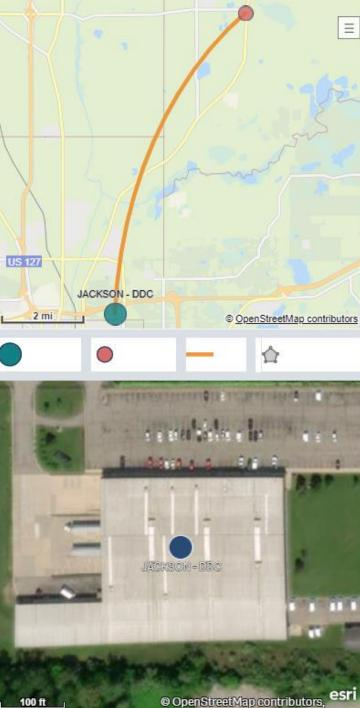
Pleasant Lake - Wave 2 office - Projected Feb 2024 move

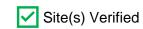


Launch Date: 9/9/2023

Sensitive Commercial Information: Do Not Disclose/Attorney-Client Privileged/Attorney Work Product MM/DD/YYYY





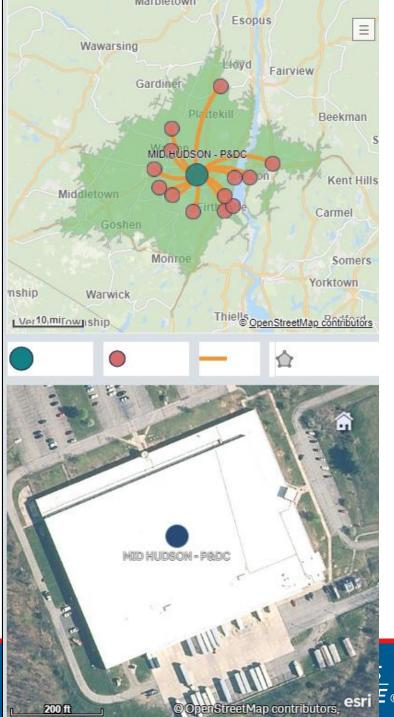


Stewart (Mid Hudson) S&DC - Modeling

S&DC Q	NUMBER OF SPOKES	TOTAL NET INT SF	WORKROOM SF	PARKING Q (EMP/CUST)	CURRENT ROUTE COUNT	ADDITIONAL GAINING ROUTES	TOTAL FUTURE ROUTES	DELIVERY POINTS	POPULATION
MID HUDSON - P&DC	13	180,489	118,400	371/0	Θ	115	115	72,219	175,591

SPOKE NAME Q	ROUTE COUNT	Avg. 1-Way Travel Minutes	Avg. 1-Way Travel Miles	Route Count X 1-Way Travel Miles	Delivery/Retail/PO Q Box	BEV DATE C
Totals	115	20	10	1,150		
NEWBURGH - MAIN OFFICE	37	20	7	259	Delivery, Retail, PO Box	
NEWBURGH - NEW WINDSOR BRANCH	17	20	8	136	Delivery, Retail, PO Box	
BEACON - MAIN OFFICE	12	20	10	120	Delivery, Retail, PO Box	
FISHKILL - MAIN OFFICE	10	20	13	130	Delivery, Retail, PO Box	
WALLKILL - MAIN OFFICE	9	22	10	90	Delivery, Retail, PO Box	
MONTGOMERY - MAIN OFFICE	8	17	8	64	Delivery, Retail, PO Box	
WALDEN - MAIN OFFICE	8	15	7	56	Delivery, Retail, PO Box	
CORNWALL - MAIN OFFICE	5	21	10	50	Delivery, Retail, PO Box	
CORNWALL-ON-HUDSON - MAIN OFFICE	3	25	10	30	Delivery, Retail, PO Box	
MAYBROOK - MAIN OFFICE	2	16	9	18	Delivery, Retail, PO Box	
ROCK TAVERN - MAIN OFFICE	2	14	8	16	Delivery, Retail, PO Box	
CLINTONDALE - MAIN OFFICE	1	27	16	16	Delivery, Retail, PO Box	
SALISBURY MILLS - MAIN OFFICE	1	19	9	9	Delivery, Retail, PO Box	

Walden, Montgomery, Fishkill- Wave 2 offices - Projected Feb 2024 move




Morgantown S&DC – Modeling

S&DC Q	NUMBER OF SPOKES	TOTAL NET INT SF		PARKING Q (EMP/CUST)	CURRENT ROUTE COUNT	ADDITIONAL GAINING ROUTES	TOTAL FUTURE ROUTES	DELIVERY POINTS	POPULATION
MORGANTOWN - MAIN OFFICE	3	35,350	24,035	198/0	70	9	79	55,393	15,166

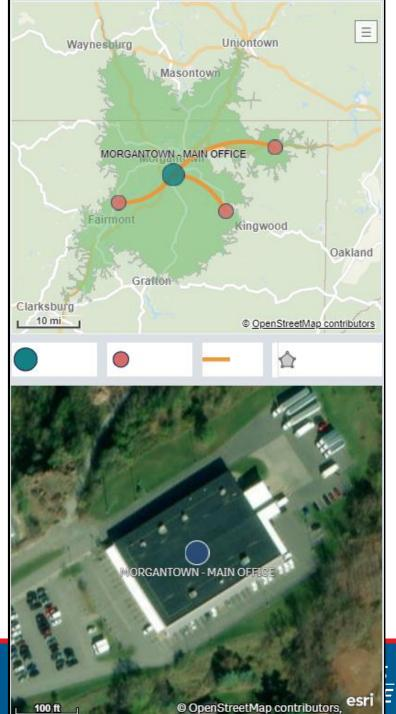
SPOKE NAME	Q	ROUTE COUNT	Avg. 1-Way Travel Minutes	Avg. 1-Way Travel Miles	Route Count X 1-Way Travel Miles	
Totals		9	26	20	180	
BRUCETON MILLS - OFFICE	MAIN	4	23	23	92	Delivery, Retail, PO Box
REEDSVILLE - MAIN OFFICE		3	27	1	54	Delivery, Retail, PO Box
RIVESVILLE - MAIN OFFICE		2	27	20	40	Delivery, Retun, 10 Box

No Spoke Sites Passed the Financial Rigor Test



Launch Date: 9/9/2023

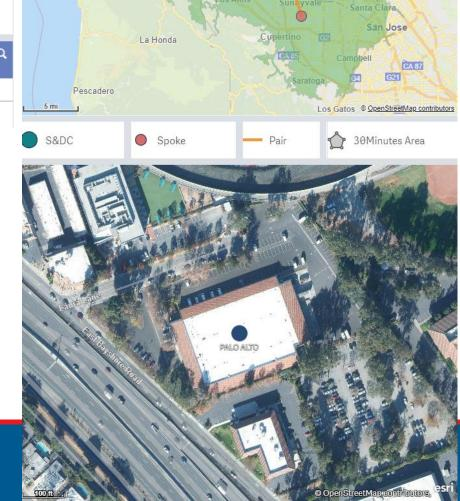
Sensitive Commercial Information: Do Not Disclose/Attorney-Client Privileged/Attorney Work Product MM/DD/YYYY



Palo Alto S&DC - Modeling

S&DC Q	NUMBER OF SPOKES	TOTAL NET INT SF	WORKROOM SF	PARKING Q (EMP/CUST)	CURRENT ROUTE COUNT	ADDITIONAL GAINING ROUTES	TOTAL FUTURE ROUTES	DELIVERY POINTS	POPULATION
PALO ALTO - MAIN OFFICE	1	54,520	37,610	289 / 25	100	17	117	55,092	137,214

SPOKE NAME Q	ROUTE COUNT	Avg. 1-Way Travel Minutes	Avg. 1-Way Travel Miles	Route Count X 1-Way Travel Miles	Delivery/Retail/PO Q Box	BEV DATE	Q,
Totals	17	18	11	187			
SUNNYVALE - ENCINAL STATION	17	18	11	187	Delivery, Retail, PO Box		



PALO ALTO

Pleasanton

South San Francisco

El Granada

Half Moon Bay

Site(s) Verified

Launch Date: 9/9/2023

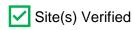
Sensitive Commercial Information: Do Not Disclose/Attorney-Client Privileged/Attorney Work Product MM/DD/YYYY

Rockford S&DC – Modeling

S&DC	٩	NUMBER OF SPOKES	TOTAL NET INT SF		PARKING Q (EMP/CUST)	CURRENT ROUTE COUNT	ADDITIONAL GAINING ROUTES	TOTAL FUTURE ROUTES	DELIVERY POINTS	POPULATION
ROCKFORD P&DF	-	4	166,717	5,000	577 / 0	118	131	249	135,445	167,219

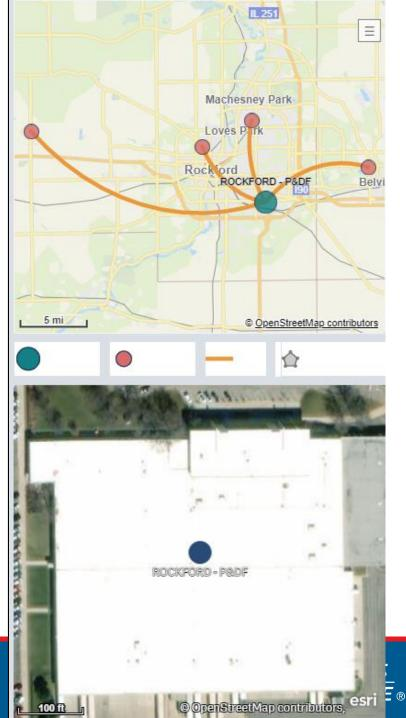
SPOKE NAME Q	ROUTE COUNT	Avg. 1-Way Travel Minutes	Avg. 1-Way Travel Miles	Route Count X 1-Way Travel Miles		BEV DATE	Q
Totals	131	19	12	1,572			
BELVIDERE - MAIN OFFICE	35	18	11	363	Delivery, Retail, PO Box		
PECATONICA - MAIN OFFICE	5	27	23	115	Delivery, Retail, PO Box		
ROCKFORD - KILBURN STATION	56	18	8	448	Delivery, Retail		
ROCKFORD - LOVES PARK BRANCH	37	15	8	296	Delivery, Retail, Po-Box		

No Spoke Sites Passed the Financial Rigor Test



Launch Date: 9/9/2023






Stockton West Lane DDC S&DC – Modeling

∓ S&DC Q	NUMBER OF SPOKES	TOTAL NET INT SF	WORKROOM SF	PARKING Q (EMP/CUST)	CURRENT ROUTE COUNT	ADDITIONAL GAINING ROUTES	TOTAL FUTURE ROUTES	DELIVERY POINTS	POPULATION
STOCKTON - WEST LANE STATION DDC	3	48,380	28,900	220 / 40	84	8	92	58,515	15,703

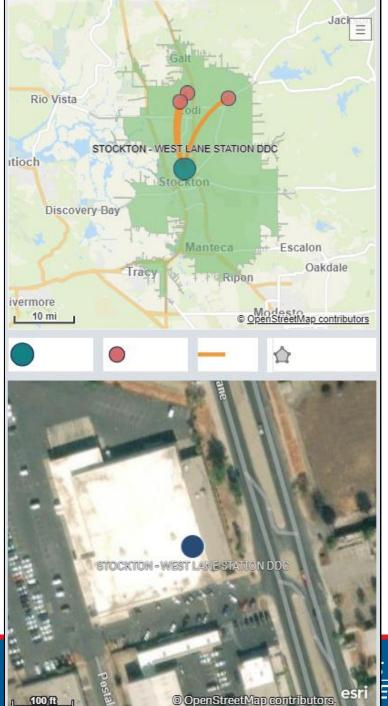
SPOKE NAME Q	ROUTE COUNT	Avg. 1-Way Travel Minutes	Avg. 1-Way Travel Miles	Route Count X 1-Way Travel Miles		BEV DATE	Q,
Totals	8	21	17	136			
ACAMPO - MAIN OFFICE	4	19	16	64	Delivery, Retail, PO Box		
LOCKEFORD - MAIN OFFICE	2	23	18	36	Delivery, Retail, PO Box		
WOODBRIDGE - MAIN OFFICE	2	21	16	32	Delivery, Retail, Po Box		

No Spoke Sites Passed the Financial Rigor Test



Launch Date: 9/9/2023

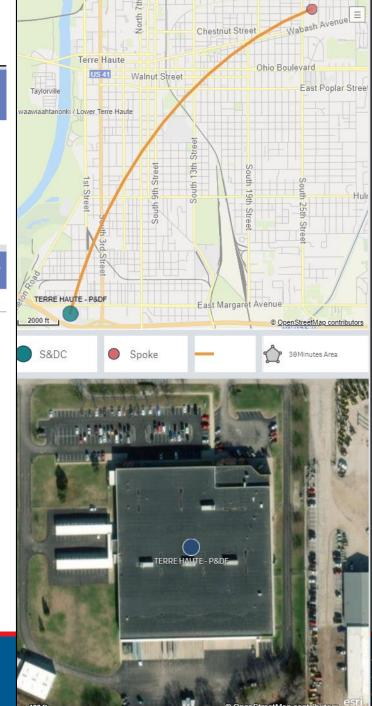
Sensitive Commercial Information: Do Not Disclose/Attorney-Client Privileged/Attorney Work Product MM/DD/YYYY




Terre Haute S&DC – Modeling

S&DC	Q.	NUMBER OF SPOKES	TOTAL NET INT SF	WORKROOM SF	PARKING Q (EMP/CUST)	CURRENT ROUTE COUNT	ADDITIONAL GAINING ROUTES	TOTAL FUTURE ROUTES	DELIVERY POINTS	POPULATION
TERRE HAUTE - P&DF		1	133,492	10,000	220 / 42	44	35	79	49,702	100,684

SPOKE NAME Q	ROUTE COUNT	Avg. 1-Way Travel Minutes	Avg. 1-Way Travel Miles	Route Count X 1-Way Travel Miles	Delivery/Retail/PO Q Box	BEV DATE	Q
Totals	35	17	5	175			
TERRE HAUTE - ROSE STATION	35	17	5	175	Delivery, Retail, PO Box		



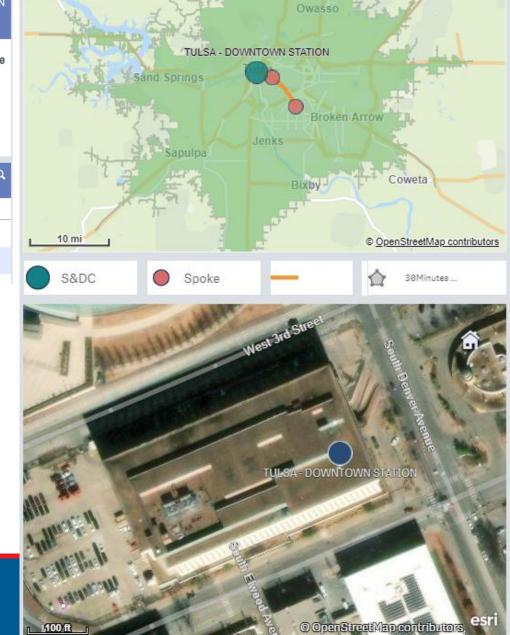


Launch Date: 9/9/2023


Tulsa S&DC - Modeling

S&DC Q	NUMBER OF SPOKES		WORKROOM SF	PARKING Q (EMP/CUST)	CURRENT ROUTE COUNT	ADDITIONAL GAINING ROUTES	TOTAL FUTURE ROUTES	DELIVERY POINTS	POPULATION
TULSA - DOWNTOWN STATION	2	392,586	28,821	280/22	31	55	86	46,629	72,970

SPOKE NAME Q	ROUTE COUNT	Avg. 1-Way Travel Minutes	Avg. 1-Way Travel Miles	Route Count X 1-Way Travel Miles	Delivery/Retail/PO Q BEV DATE Q Box
Totals	55	13	6	330	
TULSA - DONALDSON STATION	31	10	3	93	Delivery, Retail, PO Box
TULSA - SHERIDAN STATION	24	16	8	192	Delivery, Retail, PO Box



Claremore



Launch Date: 9/9/2023

Waco S&DC - Modeling

S&DC Q	NUMBER OF SPOKES		WORKROOM SF	PARKING Q (EMP/CUST)	CURRENT ROUTE COUNT	ADDITIONAL GAINING ROUTES	TOTAL FUTURE ROUTES	DELIVERY POINTS	POPULATION
WACO - MAIN OFFICE/P&DF	4	71,978	1,634	0/0	44	55	99	65,010	136,749

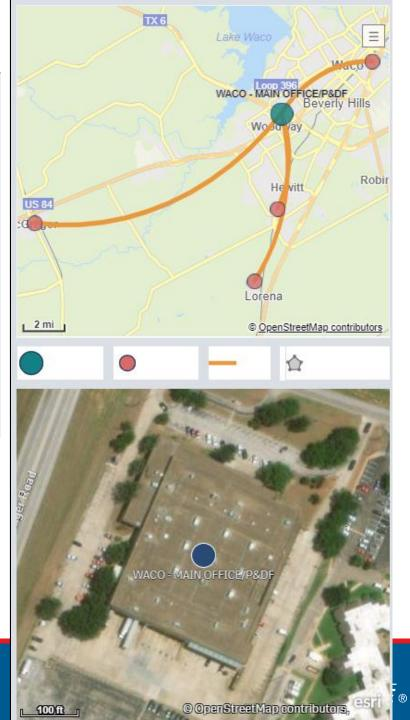
SPOKE NAME Q	ROUTE COUNT	Avg. 1-Way Travel Minutes	Avg. 1-Way Travel Miles	Route Count X 1-Way Travel Miles		BEV DATE	Q
Totals	55	18	9	495			
WACO - DOWNTOWN STATION	31	17	6	186	Delivery, Retail, PO Box		
HEWITT - MAIN OFFICE	9	14	6	54	Delivery, Retail, PO Box		
MCGREGOR - MAIN OFFICE	8	24	14	112	Delivery, Retail, PO Box		
LORENA - MAIN OFFICE	7	19	11	77	Delivery, Retail, PO Box		

Hewitt, McGregor, Lorena- Wave 2 offices - Projected Feb 2024 move

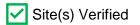
Site(s) Verified

Launch Date: 9/9/2023

Sensitive Commercial Information: Do Not Disclose/Attorney-Client Privileged/Attorney Work Product MM/DD/YYYY

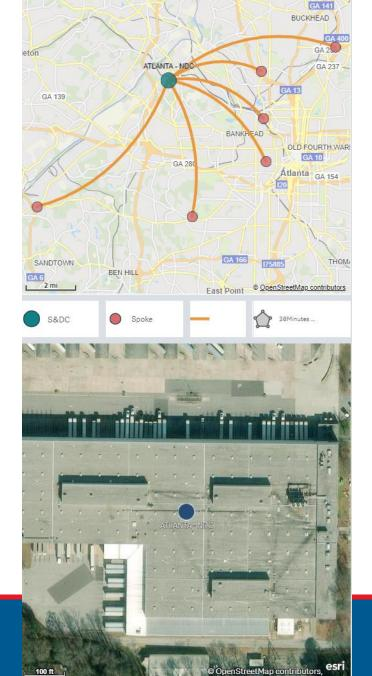


South Atlanta S&DC – Facility Concept



S&DC Q	NUMBER OF SPOKES	TOTAL NET INT SF	WORKROOM SF	PARKING Q (EMP/CUST)	CURRENT ROUTE COUNT	ADDITIONAL GAINING ROUTES	TOTAL FUTURE ROUTES	DELIVERY POINTS	POPULATION
ATLANTA - NDC	6	417,762	338,078	814/5	Θ	139	139	122,337	248,757

SPOKE NAME Q	ROUTE COUNT	Avg. 1-Way Travel Minutes	Avg. 1-Way Travel Miles		Delivery/Retail/PO Q Box	BEV DATE	Q
Totals	139	18	7	973			
ATLANTA - MARTECH STATION	36	16	5	180	Delivery, Retail		
ATLANTA - INDUSTRIAL BRANCH	31	15	8	248	Delivery, Retail, PO Box		
ATLANTA - HOWELL MILL/ZONE 27	24	14	5	120	Delivery, Retail, PO Box		
ATLANTA - BROADVIEW STATION	19	28	10	190	Delivery, Retail, PO Box		
ATLANTA - CASCADE HEIGHTS STATION	16	17	7	112	Delivery, Retail, PO Box		
ATLANTA - MORRIS BROWN STATION	13	17	6	78	Delivery, Retail, PO Box		



Launch Date: 9/9/2023

Thank You / Questions