

NATIONAL ASSOCIATION OF POSTAL SUPERVISORS

National Headquarters 1727 KING STREET, SUITE 400 ALEXANDRIA, VA 22314-2753 (703) 836-9660

February 17, 2023

Board Memo 013-2023: EAS Carry Survey WTD Overview Update

Executive Board,

NAPS HQ continues to request, receive, and monitor the EAS work hours that are being reported on the survey in conjunction with the NAPS negotiated memorandum that all exempt Postmasters level 22 and below and all exempt Station Managers of Customer Service be entitled to additional pay should the need arise where they are required to deliver mail. As a reminder, this data can serve to validate the mandate that EAS deliver mail in violation of the CBA as well as support the request for additional pay for work hours used for the **"delivery of mail."**

NAPS is receiving weekly updates on this data. The last results were shared in Board Memo 012-2023 (February 16, 2023). Attached are the most recent survey results.

Please share this information with your membership.

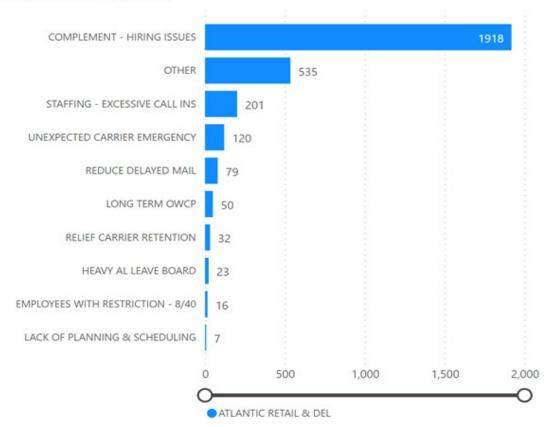
Thank you, and be safe.

NAPS Headquarters

Atlantic

| Area | District | Hours T |
|-----------------------|----------------|------------|
| ATLANTIC RETAIL & DEL | ME-NH-VT | 1,370.83 |
| ATLANTIC RETAIL & DEL | NEW YORK 3 | 514.75 |
| ATLANTIC RETAIL & DEL | PENNSYLVANIA 1 | 363.67 |
| ATLANTIC RETAIL & DEL | NORTH CAROLINA | 302.92 |
| ATLANTIC RETAIL & DEL | DE-PA2 | 192.42 |
| ATLANTIC RETAIL & DEL | MA-RI | 179.45 |
| ATLANTIC RETAIL & DEL | VIRGINIA | 48.83 |
| ATLANTIC RETAIL & DEL | MARYLAND | 8.00 |
| Total | | 2,980.87 |

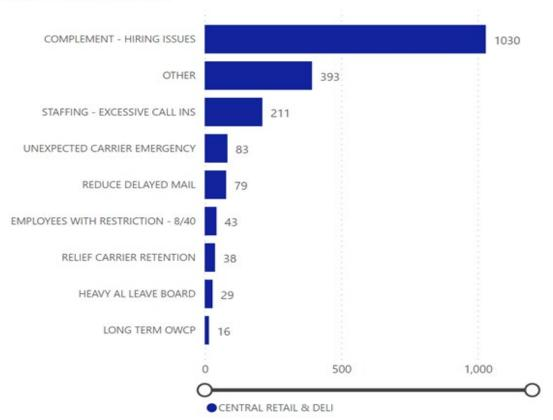
Total Hours by Reason



Central

| Area | District | Hours T |
|-----------------------|------------|------------|
| CENTRAL RETAIL & DELI | MN-ND | 656.42 |
| CENTRAL RETAIL & DELI | IA-NE-SD | 426.03 |
| CENTRAL RETAIL & DELI | WISCONSIN | 362.17 |
| CENTRAL RETAIL & DELI | ILLINOIS 2 | 113.58 |
| CENTRAL RETAIL & DELI | OHIO 1 | 110.58 |
| CENTRAL RETAIL & DELI | KY-WV | 72.58 |
| CENTRAL RETAIL & DELI | KS-MO | 70.83 |
| CENTRAL RETAIL & DELI | MICHIGAN 2 | 44.88 |
| CENTRAL RETAIL & DELI | ILLINOIS 1 | 24.75 |
| CENTRAL RETAIL & DELI | OHIO 2 | 24.00 |
| CENTRAL RETAIL & DELI | INDIANA | 16.00 |
| Total | | 1,921.83 |

Total Hours by Reason

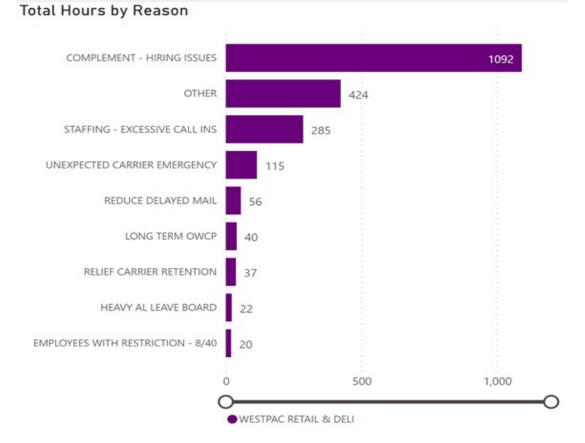


WestPac

| Area | District | Hours T |
|-----------------------|--------------|------------|
| WESTPAC RETAIL & DELI | ID-MT-OR | 826.52 |
| WESTPAC RETAIL & DELI | CALIFORNIA 1 | 420.67 |
| WESTPAC RETAIL & DELI | WASHINGTON | 389.50 |
| WESTPAC RETAIL & DELI | CO-WY | 238.08 |
| WESTPAC RETAIL & DELI | CALIFORNIA 2 | 65.50 |
| WESTPAC RETAIL & DELI | CALIFORNIA 3 | 61.00 |
| WESTPAC RETAIL & DELI | AZ-NM | 53.25 |
| WESTPAC RETAIL & DELI | HAWAII | 14.00 |
| WESTPAC RETAIL & DELI | NV-UT | 11.50 |
| WESTPAC RETAIL & DELI | CALIFORNIA 6 | 6.00 |
| WESTPAC RETAIL & DELI | ALASKA | 4.00 |
| Total | | 2,090.02 |

lotal

2,090.02



Southern

| Area | District | Hours |
|-----------------------|----------------|--------|
| SOUTHERN RETAIL & DEL | TENNESSEE | 146.00 |
| SOUTHERN RETAIL & DEL | SOUTH CAROLINA | 83.13 |
| SOUTHERN RETAIL & DEL | GEORGIA | 80.68 |
| SOUTHERN RETAIL & DEL | TEXAS 1 | 47.92 |
| SOUTHERN RETAIL & DEL | AR-OK | 47.67 |
| SOUTHERN RETAIL & DEL | AL-MS | 40.25 |
| SOUTHERN RETAIL & DEL | LOUISIANA | 25.50 |
| SOUTHERN RETAIL & DEL | FLORIDA 3 | 20.00 |
| SOUTHERN RETAIL & DEL | TEXAS 3 | 16.00 |
| SOUTHERN RETAIL & DEL | TEXAS 2 | 3.00 |
| SOUTHERN RETAIL & DEL | FLORIDA 1 | 2.58 |
| Tatal | | E10 70 |

Total

Total Hours by Reason

512.73

